

FLEXIBLE SOLUTIONS FOR THE ENERGY INDUSTRY

COMPREHENSIVE INSTRUMENT FOR MEASUREMENT AND CONTROL OF POWER SYSTEMS www.mod-tronic.com | sales@mod-tronic.com | 1-800-794-5883

**MOD-TRONIC** 







Comprehensive instrument for measurement and control of power systems





CENTRAX CU3000 / CU5000 combines the functionality of a highly accurate instrument for heavy current application with the possibilities of a freely programmable PLC in one housing. This makes the need of a separate control, a control system, a remote display or an additional data collector superfluous. The measuring part of the instrument determines more than 1500 high-quality items of status, energy consumption and power quality. The control application is based on CODESYS and can now, depending on the application, process this data logically, use it in control algorithms or interact with energy generation or consumers as the situation

demands. The instrument can communicate with the process environment via freely selectable I/Os and Modbus interfaces. The ADVANCED and PROFESSIONAL versions offer the additional possibility of importing measured data of other field instruments into the control application via Modbus interfaces for further processing.

CENTRAX CU3000 / CU5000 can thus be used for autarkic solutions in the areas of energy management, control and optimisation of the energy consumption, utility monitoring and other general automation and control tasks. A connection to higher-ranking systems is possible at any time.

### **ADAPTABLE**

Adaptable to the task at hand via control application

Possibility of providing own on-site and web visualizations

Horizontal and vertical extension possible

# INTUITIVE

Easy device operation with language-specific plain text menu guidance

Topical arrangement of measured data information for quick access to desired data

Service area for maintenance and commissioning

# **MULTIFUNCTIONAL**

Measurement and control in one instrument

Central acquisition of measured data and energy consumption

Monitoring of plant, process and utilities

## **FLEXIBLE**

Universal measuring inputs for any type of grid

Freely selectable mean value and meter measuring variables

Configurable access authorisation

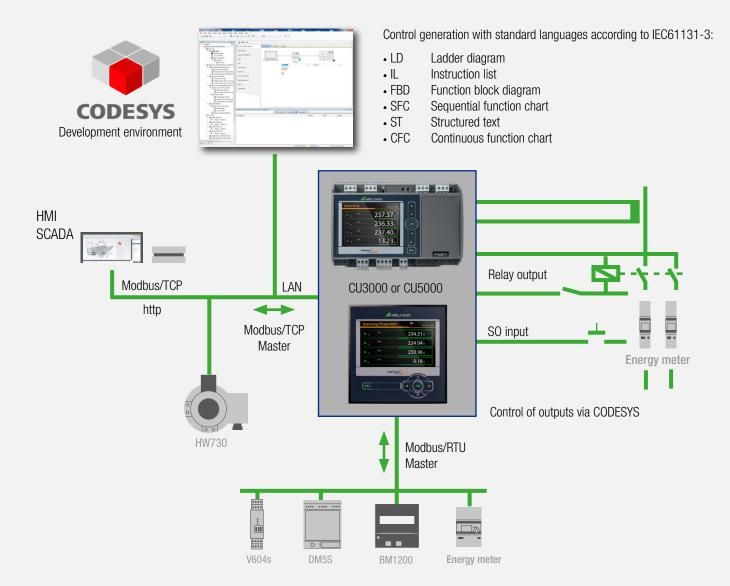
## **SCALABLE**

Combinable device version (functionality, interfaces, I/Os, power supply)

Selectable design: Top hat rail or panel installation (96x96 or 144x144mm)

Integration as a standard object into the SMARTCOLLECT software

POWER SYSTEM MONITORING



## INDIVIDUAL SYSTEM SOLUTIONS

The approach of the CENTRAX CU3000 / CU5000 is the use of the SINEAX AM3000 resp. DM5000 as a measuring instrument, supplemented by a freely programmable control application, based on the widely used CODESYS, which takes over the function of the control system or PLC. The control functionality is provided in different performance classes:

- BASIC: Flexible processing of the measuring data of the measuring instrument with full use of the I/O functionality
- ADVANCED: In addition, the possibility to read and use data from other measuring instruments via Modbus RTU/TCP, as well as to trigger time-depending processes
- **PROFESSIONAL:** To create your own web visualization and to use the local display for self-defined visualizations

#### **POSSIBLE APPLICATIONS**

- · Load balancing, load control
- · Acquisition of energy consumption of any kind
- Energy management, summation station
- Monitoring of production equipment such as transformers, motors, generators, etc.
- Load management, peak load optimization, power factor compensation
- · Local data display and control unit
- Monitoring of changes (Long-time-Drift / Degradation)
- Start / Stop process control, i.e. for control and monitoring of process steps

## **MEASURED VALUES**

#### **MEASURED VALUE GROUP**

#### **INSTANTANEOUS VALUES**

U, I, IMS, P, Q, S, PF, LF, QF ...

Angle between voltage phasors

Min/max of instantaneous values with time stamp

#### **EXTENDED REACTIVE POWER ANALYSIS**

Total reactive power, fundamental frequency, harmonics cosφ, tanφ of fundamental frequency with min values in all quadrants

#### HARMONICS ANALYSIS (ACCORDING TO EN 61 000-4-7)

Total harmonics content THD U/I and TDD I Individual harmonics U/I up to 50<sup>th</sup>

#### **IMBALANCE ANALYSIS**

Symmetrical components (positive, negative, zero sequence system)

Imbalance (from symmetrical components)

Deviation from U/I mean value

#### **ENERGY BALANCE ANALYSIS**

Meters for the demand/supply of active/reactive power, high/low tariff, meters with selectable fundamental variable

Power mean values active/reactive power, demand and supply, freely definable mean values (e.g. phase power, voltage, current and much more).

Mean value trends

#### **OPERATING HOURS**

Operating hours of the device

#### **APPLICATION**

Transparent monitoring of present system state

Fault detection, connection check, sense of rotation check

Determination of grid variable variance with time reference

Reactive power compensation

Verification of specified power factor

Evaluation of the thermic load of equipment

Analysis of system perturbation and consumer structure

Equipment overload protection

Fault/earth contact detection

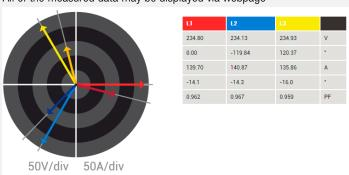
Preparation of (internal) energy billing

Determination of energy consumption versus time (load profile) for energy management or energy efficiency verification

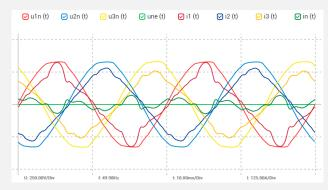
Energy consumption trend analysis for load management

#### WEB VISUALIZATION

All of the measured data may be displayed via webpage



Voltage and current phasors and power factors of all phases



Waveform of all voltages and currents



### TECHNICAL DATA

**INPUTS** 

**NOMINAL CURRENT** 1 ... 5 A Maximum 7,5 A

Nominal frequency 42 ... <u>50</u> ... 58 Hz, 50,5 ... <u>60</u> ... 69,5 Hz

Sampling rate 18 kHz

**POWER SUPPLY VARIANTS** 

Nominal voltage 100...230V AC/DC (CU5000)

110...230 V AC, 130...230 V DC (CU3000) 110...200 V AC, 110...200 V DC (CU3000)

24 ... 48 V DC (CU3000/CU5000)

Consumption  $\leq$  20 VA,  $\leq$  12 W (CU5000);  $\leq$  30 VA,  $\leq$  13 W (CU3000)

**UNINTERRUPTIBLE POWER SUPPLY (UPS)** 

Type (3,7 V) VARTA Easy Pack EZPAckL, UL listed MH16707

**TYPES OF CONNECTION** 

• Single phase or split phase (2-phase system)

3 or 4-wire balanced load3-wire balanced load [2U, 1I]

• 3-wire unbalanced load, Aron connection

• 3 or 4-wire unbalanced load

· 4-wire unbalanced load, Open-Y

I/O-INTERFACE

ANALOG OUTPUTS (optional)

Range  $\pm 20 \,\text{mA}$  (24 mA max.), bipolar

**RELAYS** (optional)

Contacts Changeover contact

Load capacity 250 V AC, 2 A, 500 VA; 30 V DC, 2 A, 60 W

DIGITAL INPUTS PASSIVE

Nominal voltage 12/24 V DC (30 V max.)

DIGITAL INPUTS ACTIVE (optional)
Open circuit voltage ≤ 15 V

**DIGITAL OUTPUTS** 

Nominal voltage 12/24 V DC (30 V max.)

**FAULT CURRENT MONITORING** For grounded systems (optional) Number of meas. channels 2 (2 measurement ranges each)

Application RCM or earth current monitoring

TEMPERATURE INPUTS (optional)

Number of channels 2

Measurement sensor Pt100 / PTC; 2-wire

**BASIC UNCERTAINTY ACCORDING IEC/EN 60688** 

 $\begin{array}{lll} \mbox{Voltage, current} & \pm 0,1 \, \% \\ \mbox{Power} & \pm 0,2 \, \% \\ \mbox{Power factor} & \pm 0,1 \, ^{\circ} \\ \mbox{Frequency} & \pm 0,01 \, \mbox{Hz} \\ \mbox{Imbalance U, I} & \pm 0,5 \, \% \\ \mbox{Harmonic} & \pm 0,5 \, \% \\ \mbox{THD U, I} & \pm 0,5 \, \% \end{array}$ 

Active energy Class 0.5S (EN 62 053-22) Reactive energy Class 0.5S (EN 62 053-24)

**INTERFACES** 

ETHERNET RJ45 socket

Protocols Modbus/TCP, http, NTP (time synchronisation)

IEC61850 optional

Physics Ethernet 100BaseTX, RJ45 sockets, 2 ports Mode 10/100 Mbit/s, full/half duplex, auto-negotiation

Protocol IEC61850, NTP

MODBUS/RTU Standard (CU5000), optional (CU3000)

Baud rate 9,6 to 115,2 kBaud

TIME REFERENCE Internal clock

Clock accuracy  $\pm 2 \text{ minutes/month (15 to } 30^{\circ}\text{C)}$ 

Synchronisation NTP server or GPS

**ENVIRONMENTAL CONDITIONS, GENERAL INFORMATION** 

Operating temperature without UPS:  $-10 \text{ up to } \underline{15 \text{ up to } 30} \text{ up to } + 55 ^{\circ}\text{C}$ 

with UPS: 0 up to  $\underline{15}$  up to  $\underline{30}$  up to  $\underline{45}$  °C

POWER SYSTEM MONITORING

**MECHANICAL PROPERTIES** 

Housing material Polycarbonate (Makrolon)
Weight 800 g (CU3000), 600 g (CU5000)

**SAFETY** 

Current inputs are galvanically isolated from each other.

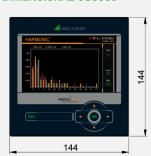
Protection class II (protective insulation, voltage inputs via

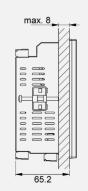
protective impedance)

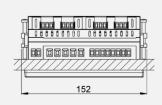
Measurement category U: 600 V CAT III, I: 300 V CAT III

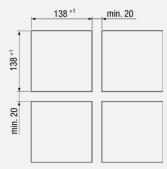
Further technical data is available in the operating instructions of the instrument.

#### **DIMENSIONAL CU3000**









#### **DIMENSIONAL CU5000**





POWER SYSTEM MONITORING

ORDER CODE CU3000					
Ī	1.	BASIC DEVICE FOR INSTRUMENTATION PANEL-MOUNTIN	IG		
		Without data logger	0		
		Periodic Data + events	1		
		Disturbance recorder + events	2		
		Periodic Data + events + disturbance recorder	3		
	2.	PLC FUNCTIONALITY			
		Performance class BASIC	1		
		Performance class ADVANCED	2		
		Performance class PROFESSIONAL	3		
	3.	INPUT   FREQUENCY RANGE			
		Current transformer inputs, 42 50/60 69,5 Hz	1		
	4.	POWER SUPPLY			
		Nominal voltage 110 230 V AC, 130 230 V DC	1		
		Nominal voltage 24 48 V DC	2		
	_	Nominal voltage 110 200 V AC, 110 200 V DC	3		
	5.	BUS CONNECTION	4		
		Ethernet (Modbus/TCP protocol + web server)	1		
	_	Ethernet (Modbus/TCP, web server) + RS485 (Modbus/RTU)	2		
	6.	EXTENSION 1	0		
		Without	0		
		2 relays	1 2		
		2 analog outputs, bipolar (± 20 mA)	3		
		4 analog outputs, bipolar (± 20 mA) 4 digital inputs passive	3 4		
		4 digital inputs active	5		
		Fault current detection, 2 channels	6		
		GPS connection module	7		
		Temperature monitoring, 2 channels	C		
	7.	EXTENSION 2			
	••	Without	0		
		2 relays	1		
		2 analog outputs, bipolar (± 20 mA)	2		
		4 analog outputs, bipolar (± 20 mA)	3		
		4 digital inputs passive	4		
		4 digital inputs active	5		
		Fault current detection, 2 channels	6		
		GPS connection module	7		
		IEC61850 interface	В		
		Temperature monitoring, 2 channels	С		
	8.	EXTENSION 3			
		Without	0		
		2 relays	1		
		2 analog outputs bipolar (± 20 mA)	2		
		4 analog outputs bipolar (± 20 mA)	3		
		4 digital inputs passive	4		
		4 digital inputs active	5		
		Fault current detection, 2 channels	6		
		Uninterruptible power supply	8		
		Temperature monitoring, 2 channels	С		
	9.	EXTENSION 4			
		Without	0		
		2 relays	1		
		2 analog outputs bipolar (± 20 mA)	2		
		4 analog outputs bipolar (± 20 mA)	3		
		4 digital inputs passive	4		
		4 digital inputs active	5		
		Fault current detection, 2 channels Temperature monitoring, 2 channels	6 C		
	10	TEST CERTIFICATE	C		
	IU.	Without	0		
		Test certificate in German	0 D		
		Test certificate in German  Test certificate in English	E		
		1000 00. Liliouto III Eligilori	-		

0		
U	RDER CODE CU5000	
1.	BASIC DEVICE FOR TOP-HAT RAIL MOUNTING	
	Without data logger	0
	Periodic Data + events	1
	Disturbance recorder + events	2
	Periodic Data + events + disturbance recorder	3
2.	ON-SITE SERVICE AND MONITORING	
	Without display	0
	With TFT display	1
3.	PLC FUNCTIONALITY	
	Performance class BASIC	1
	Performance class ADVANCED	2
	Performance class PROFESSIONAL	3
4.		
	Current transformer inputs, 42 50/60 69,5 Hz	1
5.	POWER SUPPLY	
	Nominal voltage 100 230 V AC/DC	1
	Nominal voltage 24 48 V DC	2
6.		
	Ethernet (Modbus/TCP+web server) + RS485 (Modbus/RTU)	1
7.	UNINTERRUPTIBLE POWER SUPPLY	
	Without	0
	With uninterruptible power supply	1
8.	EXTENSION 1	
	Without	0
	2 relays	1
	2 analog outputs bipolar (± 20 mA)	2
	4 analog outputs bipolar (± 20 mA)	3
	4 digital inputs passive	4
	4 digital inputs active	5
	Fault current detection, 2 channels GPS connection module	6 7
	IEC61850 interface	7 В
	Temperature monitoring, 2 channels	С
9.	EXTENSION 2	U
Э.	Without	0
	2 relays	1
	2 analog outputs bipolar (± 20 mA)	2
	4 analog outputs bipolar (± 20 mA)	3
	4 digital inputs passive	4
	4 digital inputs active	5
	Fault current detection, 2 channels	6
	GPS connection module	7
	Temperature monitoring, 2 channels	С
10	. TEST CERTIFICATE	
	Without	0
	Test certificate in German	D
	Test certificate in English	Е
	20522252	ADTIOLEN
A	CCESSORIES	ARTICLE NO

ACCESSORIES	ARTICLE NO		
Documentation on USB stick	156 027		
Interface converter USB <> RS485	163 189		
GPS receiver 16x-LVS, configured	181 131		
Transformers for fault current detection see accessory current transformers			



#### **EXTENSIONS CU3000**

Maximum one extension with analog outputs may be provided per device.

Extension 4 only possible for a variant without data logger.

